

VARIABLE SPEED DRIVE, VLB3... TYPE, THREE-PHASE SUPPLY 400-480VAC 50/60HZ. EMC SUPPRESSOR BUILT-IN, CAT. C2, 22KW



Product designation			Variable speed
•			drives
Product type designation General characteristics			VLB3
General Characteristics			400480VAC
Rated power supply voltage			50/60Hz
Rated output voltage		VAC	Three-phase 0 480VAC 0-599Hz
Rated output current		Α	47
Rated output power		kW	22
Rated output power		HP	30 (Heavy load) / 40 (Standard load)
EMC filter			Built-in EMC suppressor cat. C2
Communication port			RS485, Modbus- RTU
Technical features			
Input type			Three-phase
Rated mains voltage		VAC	400480
Operating mains voltage range		VAC	340528
Rated mains frequency		Hz	50/60
Operating mains frequency range		Hz	4565
Rated mains current with mains choke			42 (heavy load) / 55 (standard load)
Output type			Three-phase
Output voltage range		VAC	0480
Output frequency range		Hz	0599
Current overload		%/s	150% for 60s; 200% for 3s
Apparent output power			32 (heavy load) / 38 (standard load)
Power loss			4kHz: 520W (heavy load) / 623 (standard load)
Brake chopper			Yes
Switching frequency			216kHz
Max motor cable length			
Shielded			
	Without EMC category	m	100
	Category C1	m	3
	Cataganica	m	20
	Category C2 Category C3	1111	35





VARIABLE SPEED DRIVE, VLB3... TYPE, THREE-PHASE SUPPLY 400-480VAC 50/60HZ. EMC SUPPRESSOR BUILT-IN, CAT. C2, 22KW

Unshielded			
	Without EMC category	m	200
Functions			V/f linear,
			quadratic torque,
			sensorless
			vector control,
			ECO mode,
			servo control with encoder
Motor control modes			feedback,
			multipoint V/f
			curve, V/f closed
			loop control with
			encoder feedback, torque
			setpoint,
			sensorless
			External
			potentiometer
			0…10kΩ Voltage signals: 0…
			10VDC or -10
			+10VDC Current
Speed reference signals			signals: 0/4…
opeca reference digitals			20mA Buttons on
			front keyboard Door-mount
			installation kit 15
			preset speeds
			via digital inputs
			Motor potentiom
3-wire control			Yes
S-shape curves Slip compensation			Yes Yes
Flying restart			Yes
Access to DC bus			Yes
DC braking			Yes
DC injection at start			Yes
PID control			Yes, with sleep
			and rinse function
Sequencer (programmable frequency/time cycles)			Yes
Preset speeds Motorpotentiometer			Yes Yes
Different parameter configuration sets			Yes
Parameters changeover function			Yes
Favorite parameters menu			Yes
Autotuning			No
Safe torque Off (STO) safety function			Optional
PTC probe input			Yes





ENERGY AND AUTOMATION

VARIABLE SPEED DRIVE, VLB3... TYPE, THREE-PHASE SUPPLY 400-480VAC 50/60HZ. EMC SUPPRESSOR BUILT-IN, CAT. C2, 22KW

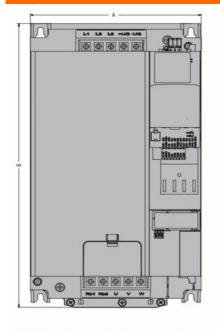
		Overcurrent
		Output short
		circuit and earth/ground
		· ·
Protections		leakage
Protections		Overvoltage
		Undervoltage Phase loss Motor
		heat overload
		(i2t) Overspeed
		Speed reverse
		· · · · · · · · · · · · · · · · · · ·
		Multi-pump PID control (1 main
		pump frequency
		regulated + 2
Special funct.		auxiliary pumps
		activated in direct
		mode in case of
		necessity)
Input and Output		Hecessity)
Number of digital input	Nr.	5
		Selectable PNP
Digital input type		or NPN logic
Number of digital output	Nr.	2
- I a a a a a a a a a a a a a a a a a a		1 relay output
		with changeover
Digital output arrangement		contact (C/O-
Digital balpat arrangement		SPDT) + 1 digital
		output
		Relay output: 3A
O to the effects of the		250VAC Digital
Output contacts ratings		output: 100mA
		max 30VDC
Number of analog input	Nr.	2
		Configurable
		0/210VDC,
Analog input type		-10+10VDC,
		05VDC, 0/4
		20mA
Number of analog output	Nr.	1
		configurable as
		010VDC, 0
Analog output type		5VDC, 2
		10VDC, 0/4
		20mA
Ambient conditions		
Temperature		
Operating temperature		
	min °C	-10
	max °C	+55

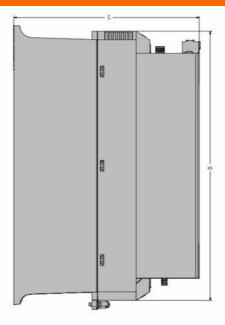


VARIABLE SPEED DRIVE, VLB3... TYPE, THREE-PHASE SUPPLY 400-480VAC 50/60HZ. EMC SUPPRESSOR BUILT-IN, CAT. C2, 22KW

	Current derating		switching frequency 2 or 4kHz: 2.5%/°C over 45°C switching frequency 8 or 16kHz: 2.5%/°C over 40°C
Storage temperature			
	min	°C	-25
	max	°C	+60
Relative humidity		%	595% (with no condensing)
Max altitude		m	4000m (over 1000m derate the rated current by 5%/1000m)
Maximum Pollution degree			2
Overvoltage category			III up to 2000m altitude (II above 2000m)
Housing			
Installation position			Vertical
IP degree of protection			IP20
Dimensions (W x H x D)		mm	Batch <=D 204.5 x 366 x 222 Batch >=E 180 x 384 x 165
Weight		Kg	10.65

Dimensions



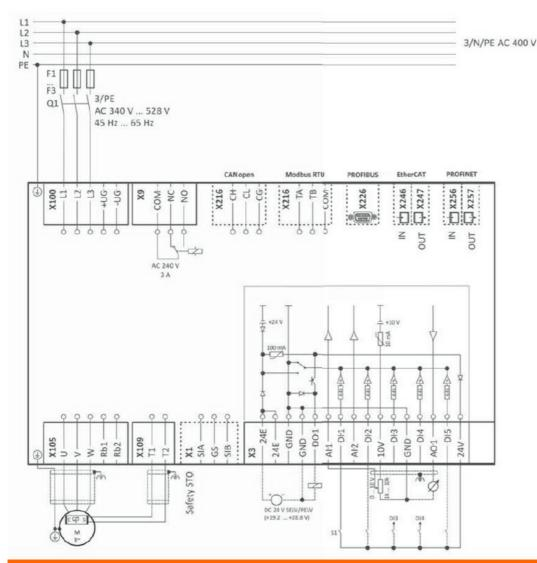


Batch number	A	В	C	D
letter D or lower	204,5	366	222	347
letter E or greater	180	384	165	342

Wiring diagrams

ENERGY AND AUTOMATION

VARIABLE SPEED DRIVE, VLB3... TYPE, THREE-PHASE SUPPLY 400-480VAC 50/60HZ. EMC SUPPRESSOR BUILT-IN, CAT. C2, 22KW



Certifications and compliance

Compliance

CSA 22.2 n°274 EN 61800-5-1

UL61800-5-1

Certificates

CSA

cULus

EAC

RCM

ETIM classification

ETIM 8.0

EC001857 -Frequency converter =< 1 kV